

Standardize research worldwide





Sensory isolation laboratory

DESCRIPTION

Mobile booth entirely adapted to sensory testing (taste, sniff, visual and qualitative ...).

A totally sealed area in terms of light, ventilation, sound, smell, and lingering odours.

THE STRENGTHS

Particularly suitable for sniff test:

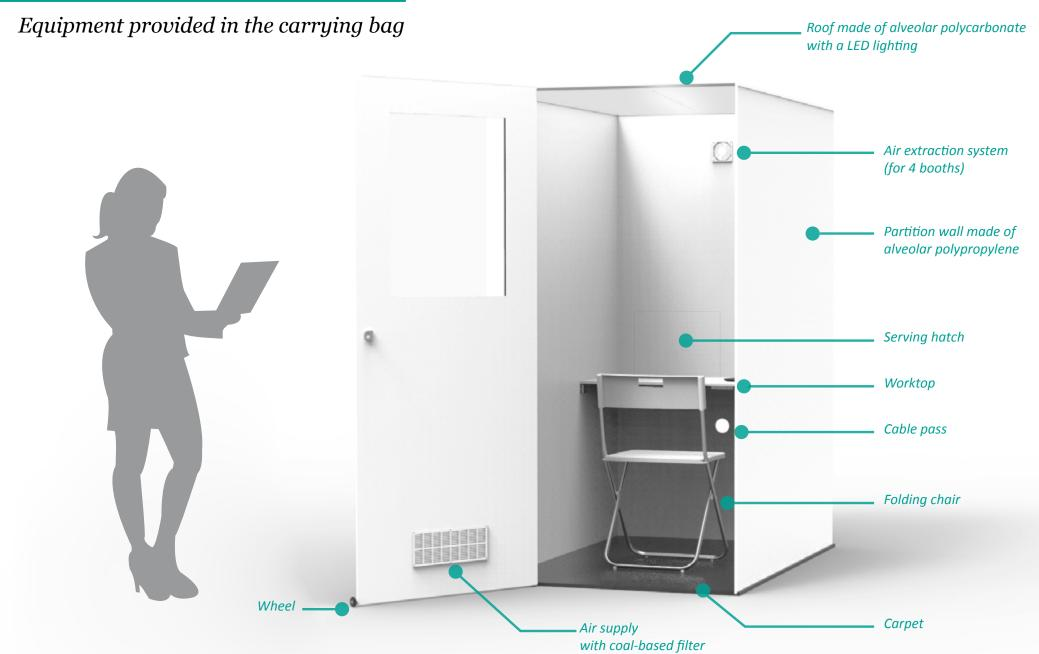
A controlled mechanical ventilation and coal filter guarantees the air exchange and devoids of external pollution.

Total sensory isolation: Visual - Olfactive - Hearing

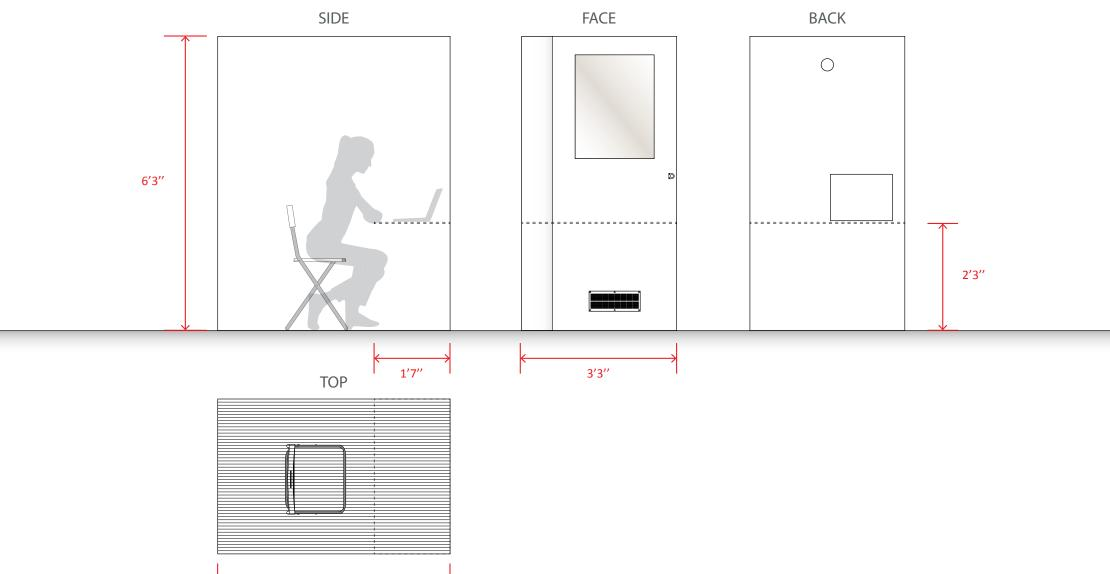
Alveolar partition wall

Building time : 6 minutes
Weight : 55,11 lbs





Dimensions

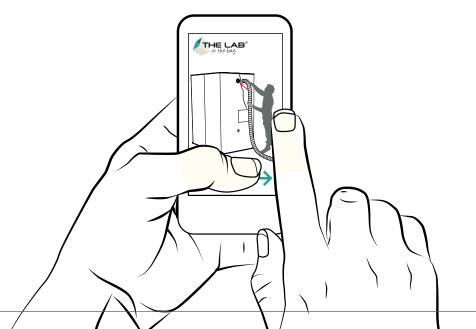


4'11"



Our strengths

Sensory analysis booths easy to transport and fast to install.





"Our design teams can help you customize **Full Lab** (dimensions, accessories, colours ...) to accomodate your test protocols, current or future test location, new ideas..."





More information on our website thelabinthebag.com



*Desktop

